AKKINENI NAGESWARA RAO COLLEGE (AUTONOMOUS) :: GUDIVADA STUDENT SATISFACTION SURVEY REPORT, 2020-2021

ABOUT THE SURVEY:

The students of an institution are the core stakeholders and every activity undertaken by the institute is focused on creating a barrier free and favorable environment to help them excel in their academics. This survey is modeled on the questionnaire recommended by NAAC. The questionnaire asks for feedback on a range of topics, including the classroom experience, the performance of administrative functions, and the quality of extracurricular the institution offers. An online student satisfaction survey can be delivered in a variety of ways, but email is often the most effective method.

GUIDELINES FOR STUDENTS:

A student will have to respond to all the questions compulsorily with sincere effort and thought.

Student identity will not be revealed.

This survey is being conducted by A.N.R College, Gudivada with the aim to upgrade the quality in higher education.

Each question has five options and the students are required to choose the most appropriate one.

Students are required to give answers for the following questions:

- 1. Please confirm this is the first and only time you answer this survey.
- a) Yes b) No
- 2. Age:
- 3. Branch / Department:
- 4. Gender:
- a) Female b) Male c) Transgender
- 5. What degree/program are you pursuing now?
- a) Bachelors b) Masters

SURVEY PROCESS:

The survey is conducted and reported by Internal Quality Assurance Cell (IQAC) with the support of Heads and Coordinators of all the Departments. The Questioners were prepared in the form of Google Form and circulated to all the Departments and then to Students through Coordinators.

The feedback was taken on different attributes like; Basic Facilities, Basic Services, Co-curricular and Extracurricular Activities. The responses obtained on these dimensions are compiled into a Spread Sheet, analyzed and Logical Conclusions are drawn there from.

The Questionnaire consisting of 21 questions is shared with the students and their responses are noted and analyzed graphically in terms of percentage. After analysis, results are analyzed by IQAC Team.

The results of the survey will help the institution to understand both short term and long term needs of the students and initiate remedial action to improve the facilities wherever it is required. The outcome of this survey will provide a base for planning for the future.

The IQAC sincerely thanks all the members of the Management, Principal, and Heads of the Departments & Staff, Coordinators of the Departments for permissions and implementation of the survey. IQAC conveys thanks to the students who have expressed their opinions and/or views sincerely.

QUESTIONS ASKED IN QUESTIONNAIRE:

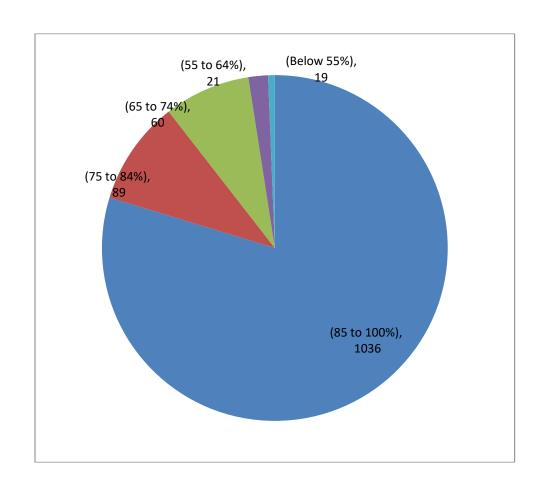
- 1. How much of the syllabus was covered in the class?
- 2. How well did the teachers prepare for the classes?
- 3. How well is the teachers able to communicate?
- 4. The Teacher's approach to teaching can best be described as
- 5. Fairness of the internal evaluation process by the teachers
- 6. Was your performance in assignments discussed with you?

- 7. The teacher takes active interest in arranging field visit for students.
- 8. The teaching process in the class room facilitates you in cognitive, social and emotional growth.
- 9. The teacher provides multiple opportunities to learn and grow
- 10. The teacher informs you about your expected competencies, course outcomes and programme outcomes.
- 11. Your teacher does a necessary follow-up with an assigned task to you.
- 12. The teacher illustrates the concepts through examples and applications.
- 13. The teacher identifies your strengths and encourage you with providing right level of challenges.
- 14. The teacher is able to identify your weaknesses and help you to overcome them.
- 15. The teacher makes effort to engage students in the monitoring, review and continuous quality improvement of the teaching learning process.
- 16. The teachers use student centric methods, such as experiential learning, participative learning and problem solving for enhancing learning experiences.
- 17. The teacher encourages you to participate in extracurricular activities.
- 18. Efforts are made by the teacher to inculcate soft skills, life skills and employability skills to make you ready for the world of work
- 19. The teacher uses ICT Tools such as LCD Projector, Multimedia, etc. while teaching
- 20. The overall quality of teaching-learning process in your institute is very good.
- 21. Give three observations/ suggestions to improve the overall teaching-learning experience in the class with reference to the teacher.

ANALYSIS OF QUESTIONNAIRE:

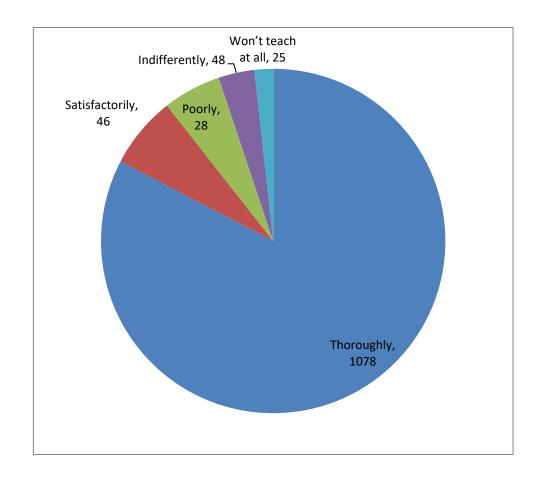
1. How much of the syllabus was covered in the class?

S.No	Opinion	No of Respondents
1	85 to 100%	1036
2	75 to 84%	89
3	65 to 74%	60
4	55 to 64%	21
5	Below 55%	19
	Total	1225



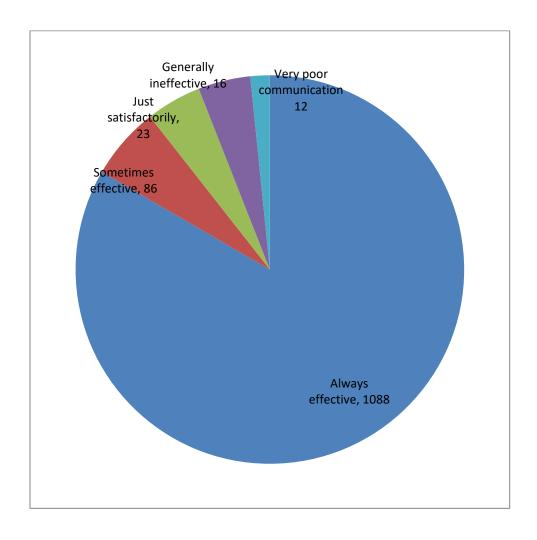
2. How well did the teachers prepare for the classes?

S.No	Opinion	No of Respondents
1	Thoroughly	1078
2	Satisfactorily	46
3	Poorly	28
4	Indifferently	48
5	Won't teach at	25
	all	
	Total	1225



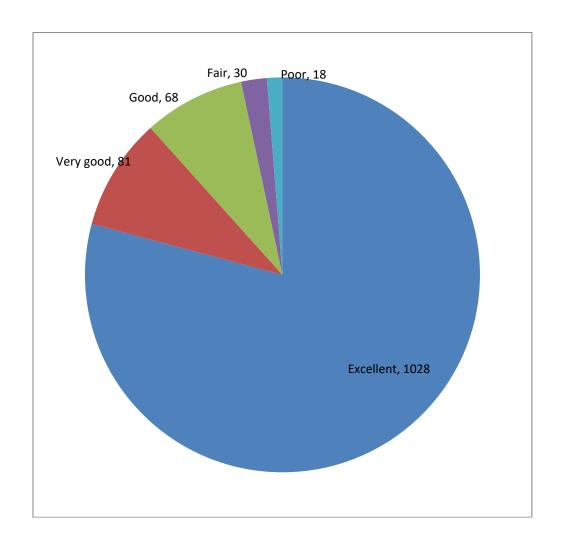
3. How well were the teachers able to communicate?

S.No	Opinion	No of Respondents
1	Always effective	1088
2	Sometimes effective	86
3	Just satisfactorily	23
4	Generally ineffective	16
5	Very poor communication	12
	Total	1225



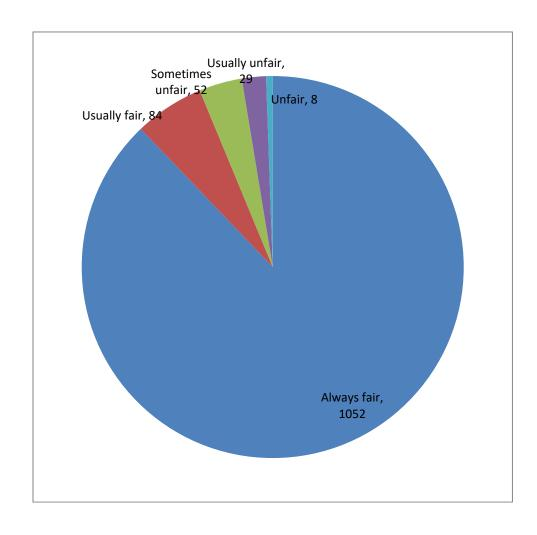
4. The Teacher's approach to teaching can best be described as

S.No	Opinion	No of Respondents
1	Excellent	1028
2	Very good	81
3	Good	68
4	Fair	30
5	Poor	18
	Total	1225



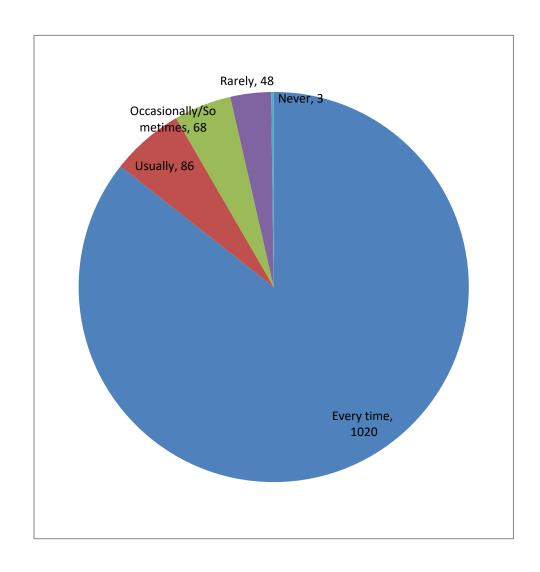
5. Fairness of the internal evaluation process by the teachers

S.No	Opinion	No of Respondents
1	Always fair	1052
2	Usually fair	84
3	Sometimes unfair	52
4	Usually unfair	29
5	Unfair	8
	Total	1225



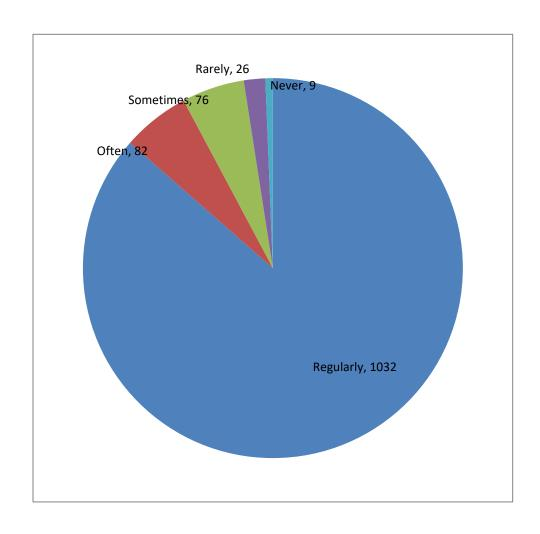
6. Was your performance in assignments discussed with you?

S.No	Opinion	No of Respondents
1	Every time	1020
2	Usually	86
3	Occasionally/Sometimes	68
4	Rarely	48
5	Never	3
	Total	1225



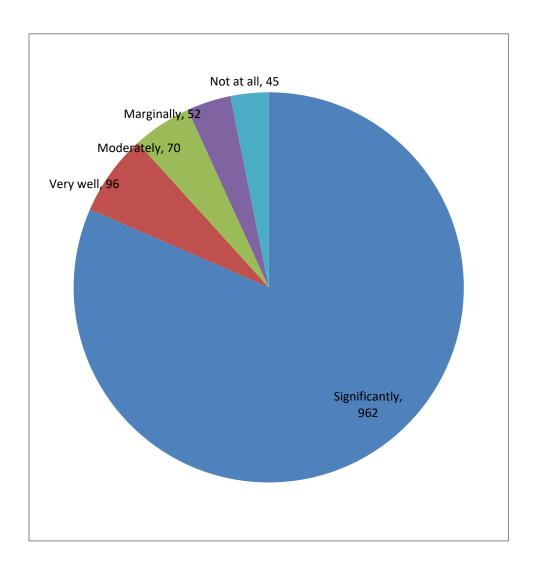
7. The institute take active interest in promoting internship, student exchange, field visit opportunities for students

S.No	Opinion	No of Respondents
1	Regularly	1032
2	Often	82
3	Sometimes	76
4	Rarely	26
5	Never	9
	Total	1225



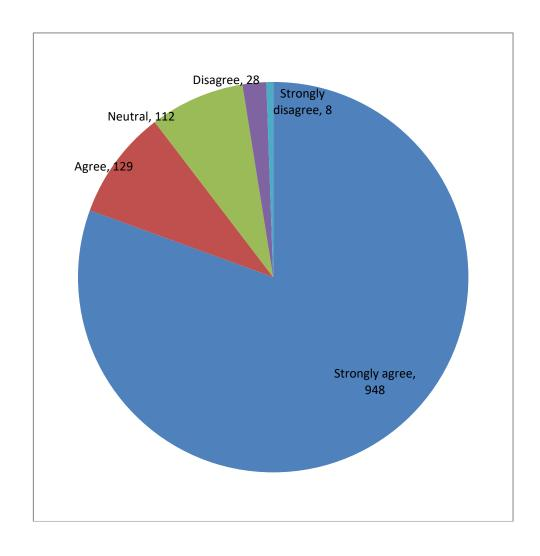
8. The teaching and mentoring process in your institution facilitate you in cognitive, social and emotional growth

S.No	Opinion	No of Respondents
1	Significantly	962
2	Very well	96
3	Moderately	70
4	Marginally	52
5	Not at all	45
	Total	1225



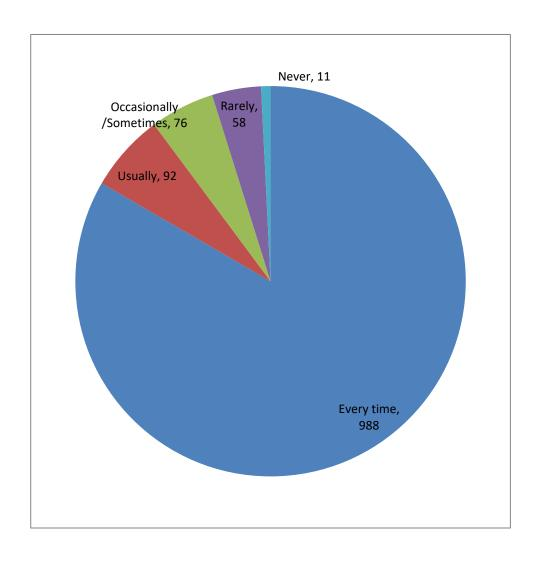
9. The institution is providing multiple opportunities to learn and grow

S.No	Opinion	No of Respondents
1	Strongly agree	948
2	Agree	129
3	Neutral	112
4	Disagree	28
5	Strongly disagree	8
	Total	1225



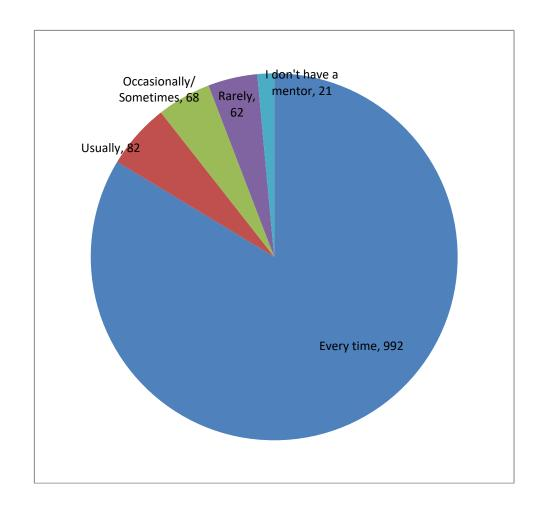
10. Teachers inform you about your expected competencies, course outcomes and programme outcomes

S.No	Opinion	No of Respondents
1	Every time	1988
2	Usually	92
3	Occasionally/Sometimes	76
4	Rarely	58
5	Never	11
	Total	1225



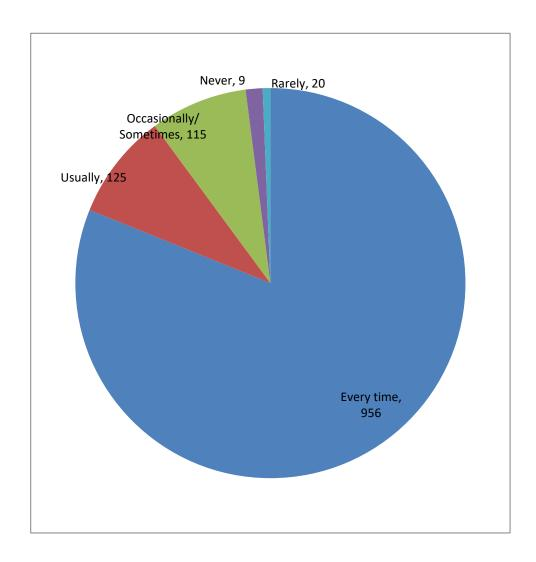
11. Your mentor does a necessary follow-up with an assigned task to you.

S.No	Opinion	No of Respondents
1	Every time	992
2	Usually	82
3	Occasionally/Sometimes	68
4	Rarely	62
5	I don't have a mentor	21
	Total	1225



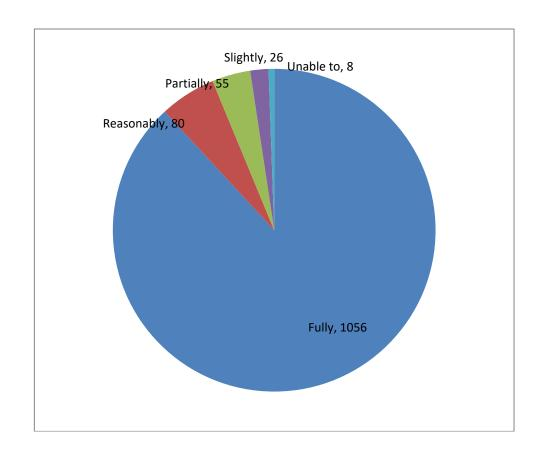
12. The teachers illustrate the concepts through examples and applications

S.No	Opinion	No of Respondents
1	Every time	956
2	Usually	125
3	Occasionally/Sometimes	115
4	Rarely	20
5	Never	9
	Total	1225



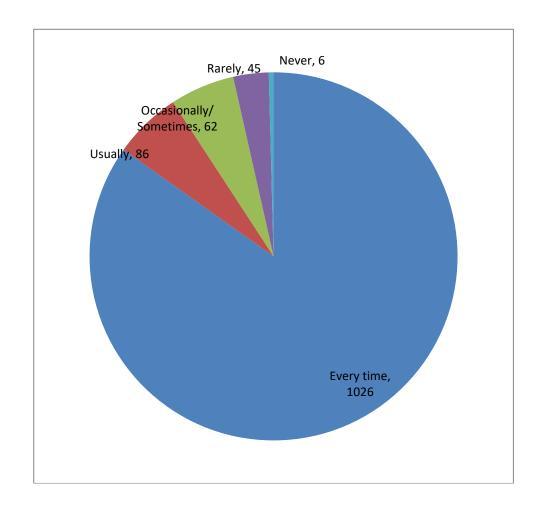
13. The teachers identifying your strengths and encouraging you by providing right level of challenges

S.No	Opinion	No of Respondents
1	Fully	1056
2	Reasonably	80
3	Partially	55
4	Slightly	26
5	Unable to	8
	Total	1225



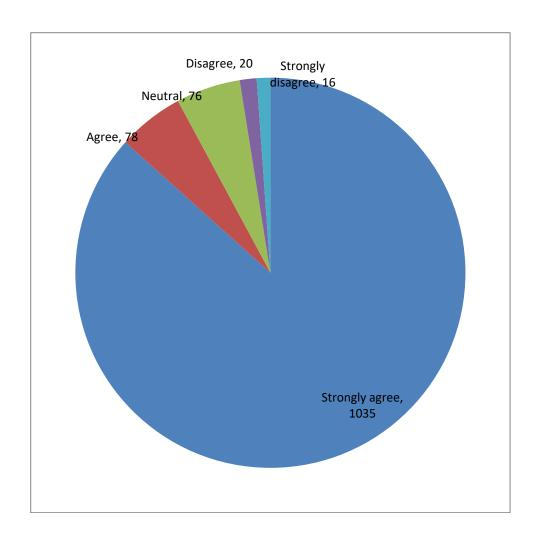
14. The teachers identify your weaknesses and help you to overcome them

S.No	Opinion	No of Respondents
1	Every time	1026
2	Usually	86
3	Occasionally/Sometimes	62
4	Rarely	45
5	Never	6
	Total	1225



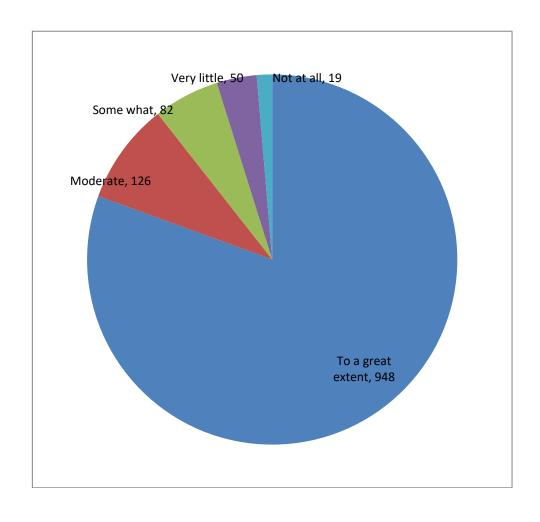
15. The institution makes effort to engage students in the monitoring, review and continuous quality improvement of the teaching learning process

S.No	Opinion	No of Respondents
1	Strongly agree	1035
2	Agree	78
3	Neutral	76
4	Disagree	20
5	Strongly disagree	16
	Total	1225



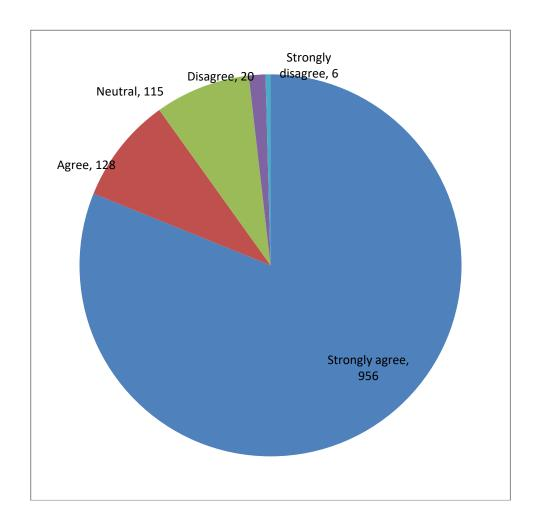
16. The institute/ teachers use student centric methods, such as experiential learning, participative learning and problem solving methodologies for enhancing learning experiences

S.No	Opinion	No of Respondents
1	To a great extent	948
2	Moderate	126
3	Some what	82
4	Very little	50
5	Not at all	19
	Total	1225



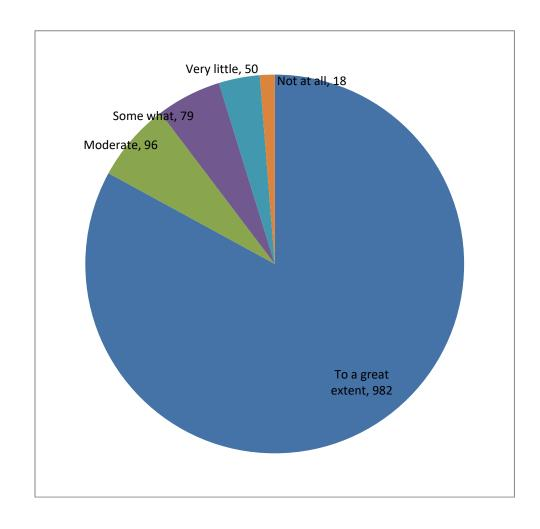
17. Teachers encourage you to participate in extracurricular activities

S.No	Opinion	No of Respondents
1	Strongly agree	956
2	Agree	128
3	Neutral	115
4	Disagree	20
5	Strongly disagree	6
	Total	1225



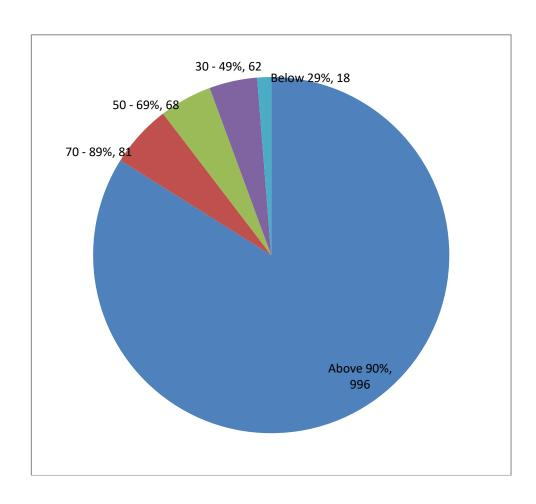
18. The efforts are made by the institute/ teachers to inculcate soft skills, life skills and employability skills to make you ready for the world of work

S.No	Opinion	No of Respondents
1	To a great extent	982
2	Moderate	96
3	Some what	79
4	Very little	50
5	Not at all	18
	Total	1225



19. What percentage of teachers uses ICT Tools such as LCD Projector, Multimedia, etc. while teaching?

S.No	Opinion	No of Respondents
1	Above 90%	996
2	70 - 89%	81
3	50 - 69%	68
4	30 - 49%	62
5	Below 29%	18
	Total	1225



20. The overall quality of teaching-learning process in your institute is very good

S.No	Opinion	No of Respondents
1	Strongly agree	955
2	Agree	126
3	Neutral	112
4	Disagree	23
5	Strongly disagree	9
	Total	1225

